

.

ARCTIVA® POWERSPORTS OUTFITTER

2014 PRODUCT GUIDE







Arctiva is dedicated to the sport of snowmobiling. Countless hours are spent researching and designing performance outerwear and layering garments specifically for the powersports enthusiast. Everything we make uses top quality materials and construction. That, coupled with our innovative design and extensive product testing program, makes for the most technical snowmobiling gear you can buy. So whether your ideal day is hauling the sleds north to your favorite trails, meeting up with the crew in the backcountry, or beating your best lap time at the snocross track, we've got you covered.

INDEX

| D2 COMP 8 INSULATED |
|------------------------------|
| 06 COMP 8 RR SHELL |
| 08 MECHANIZED 6 INSULATED |
| 12 COMP 8 WOMENS INSULATED |
| 16 GEM 5 WOMEN'S INSULATED |
| 18 COMP 8 YOUTH INSULATED |
| 20 COMP PIT COAT |
| 22 COMP 2 GOGGLES |
| 24 BOOTS |
| 26 LAYERING SYSTEM |
| 28 BALACLAVAS / LINERS |
| 30 CASUALS |
| 32 DECALS & BANNERS |



🤝 COMP 8 INSULATED ,

COMP 8 GEAR & EQUIPPEB

A performance blend of race-inspired design and all-weather comfort. Comp 8 Insulated begins with the appearance of the RR collection and adds an extreme condition insulation package and multiple oversized zip-vents. Race ready looks with an endurance mentality, the Comp 8 Insulated is for those who approach trails with a healthy competitive streak.



MP 8 Insulated Jacket COI

- + DURABLE, WATERPROOF, AND BREATHABLE TEXTILE CHASSIS
- + NYLON OVERLAYS IN CRITICAL AREAS
- + ALL SEAMS SEALED TO ENSURE WATERPROOF INTEGRITY
- + DWR PROTECTED SHELL FABRIC TO REPEL STAINS/MOISTURE
- + DOUBLE CUFF SYSTEM FOR ADDED COMFORT
- + STRATEGICALLY PLACED REFLECTIVE LOGOS
- + MULTIPLE VENTS FOR MAXIMUM TEMPERATURE REGULATION

/ 开

- + ROLLED FLEECE COLLAR FOR COMFORT
- + FLEECE LINED HAND WARMER POCKETS
- MULTI-THICKNESS PREMIUM INSULATION FOR MAXIMUM PERFORMANCE: 180GM CHEST, 140GM IN BACK & SLEEVES +
- +
- SIX POCKET PATTERN DESIGN: 2 FLEECE-LINED HAND WARMER POCKETS, 2 FOREARM POCKETS, 2 INTERIOR CARGO POCKETS

| (CHEST") | BLACK | BLUE | GREEN | RED | HV YELLOW | BOLT GREY | HERO |
|----------|---|---|---|---|---|---|---|
| (38-40) | 3120-1035 | 3120-1043 | 3120-1048 | 3120-1053 | 3120-1058 | 3120-1063 | 3120-1069 |
| (40-42) | 3120-1036 | 3120-1044 | 3120-1049 | 3120-1054 | 3120-1059 | 3120-1064 | 3120-1070 |
| (42-46) | 3120-1037 | 3120-1045 | 3120-1050 | 3120-1055 | 3120-1060 | 3120-1065 | 3120-1071 |
| (46-50) | 3120-1038 | 3120-1046 | 3120-1051 | 3120-1056 | 3120-1061 | 3120-1066 | 3120-1072 |
| (50-54) | 3120-1039 | 3120-1047 | 3120-1052 | 3120-1057 | 3120-1062 | 3120-1067 | 3120-1073 |
| (54-58) | 3120-1040 | - | - | - | - | 3120-1068 | - |
| (58-62) | 3120-1041 | - | - | - | - | - | - |
| (62-66) | 3120-1042 | - | - | - | - | - | - |
| | (38-40) (40-42) (42-46) (46-50) (50-54) (54-58) (58-62) | (38-40) 3120-1035 (40-42) 3120-1036 (42-46) 3120-1037 (46-50) 3120-1038 (50-54) 3120-1039 (54-58) 3120-1040 (58-62) 3120-1041 | (38-40) 3120-1035 3120-1043 (40-42) 3120-1036 3120-1044 (42-46) 3120-1037 3120-1045 (46-50) 3120-1038 3120-1046 (50-54) 3120-1039 3120-1047 (54-58) 3120-1040 - (58-62) 3120-1041 - | (38-40) 3120-1035 3120-1043 3120-1048 (40-42) 3120-1036 3120-1044 3120-1049 (42-46) 3120-1037 3120-1045 3120-1050 (46-50) 3120-1038 3120-1046 3120-1051 (50-54) 3120-1039 3120-1047 3120-1052 (54-58) 3120-1040 - - (58-62) 3120-1041 - - | (38-40) 3120-1035 3120-1043 3120-1048 3120-1053 (40-42) 3120-1036 3120-1044 3120-1049 3120-1054 (42-46) 3120-1037 3120-1045 3120-1050 3120-1055 (46-50) 3120-1038 3120-1046 3120-1051 3120-1056 (50-54) 3120-1039 3120-1047 3120-1052 3120-1057 (54-58) 3120-1040 - - - (58-62) 3120-1041 - - - | (38-40) 3120-1035 3120-1043 3120-1048 3120-1053 3120-1058 (40-42) 3120-1036 3120-1044 3120-1049 3120-1054 3120-1059 (42-46) 3120-1037 3120-1045 3120-1050 3120-1055 3120-1060 (46-50) 3120-1038 3120-1046 3120-1051 3120-1056 3120-1061 (50-54) 3120-1039 3120-1047 3120-1052 3120-1057 3120-1062 (54-58) 3120-1040 - - - - (58-62) 3120-1041 - - - - | (38-40) 3120-1035 3120-1043 3120-1048 3120-1053 3120-1058 3120-1054 (40-42) 3120-1036 3120-1044 3120-1049 3120-1054 3120-1059 3120-1064 (42-46) 3120-1037 3120-1045 3120-1050 3120-1055 3120-1060 3120-1066 (46-50) 3120-1038 3120-1046 3120-1051 3120-1056 3120-1066 3120-1066 (50-54) 3120-1039 3120-1047 3120-1052 3120-1057 3120-1062 3120-1067 (54-58) 3120-1040 - - - - 3120-1068 (58-62) 3120-1041 - - - - - - |

COMP8 INSULATED JACKET (SM-2XL) \$210 / (3XL-5XL) \$235 / HERO ORANGE \$235



BLACK

BLUE

HI-VIZ YELLOW

GREEN



COMP 8 INSULATED GLOVE

- + DURABLE TEXTILE CHASSIS WITH WATERPROOF COATING
- + 6 OZ PREMIUM INSULATION FOR EXTREME CONDITIONS
- + WATERPROOF, BREATHABLE HIPORA® MEMBRANE LINER
- + INTEGRATED BACKHAND VENT AND HEAT PAD POCKET
- + TEXTURIZED AX SUEDE® PALM FOR DURABILITY AND GRIP
- + SILICON SHIELD/GOGGLE WIPER ON LEFT INDEX FINGER

COMP8 GLOVE \$70

| 3340-0796 3340-0801 |
|---------------------|
| |
| 3340-0797 3340-0802 |
| 3340-0798 3340-0803 |
| 3340-0799 3340-0804 |
| 3340-0800 3340-0805 |
| _ |



COMP8 MITT \$70

| SIZE | BLACK |
|------|-----------|
| SM | 3340-0806 |
| MD | 3340-0807 |
| LG | 3340-0808 |
| XL | 3340-0809 |
| 2XL | 3340-0810 |
| | |

BLACK MITT





COMP 8 INSULATED BIB

- + DURABLE, WATERPROOF, AND BREATHABLE TEXTILE CHASSIS
- + ALL SEAMS SEALED TO ENSURE WATERPROOF INTEGRITY
- + DWR PROTECTED SHELL FABRIC TO REPEL STAINS/MOISTURE
- + NYLON OVERLAYS IN CRITICAL WEAR AREAS
- + STRATEGICALLY PLACED REFLECTIVE LOGOS
- + DOUBLE AND TRIPLE NEEDLE STITCHING THROUGHOUT
- + INNOVATIVE INTERIOR LEG ZIPPERS WITH MAGNETIC STORM FLAP CLOSURE SYSTEM
- + REMOVABLE BACK BIB AND SUSPENDERS
- + 120 GM PREMIUM INSULATION FOR EXTREME CONDITIONS
- + DOUBLE LAYER WATERPROOF SEAT
- + BIB INTERFACE CONNECTORS LOCK ARCTIVA JACKET & PANT TOGETHER

COMP8 INSULATED BIB (SM-2XL) \$210 / (3XL-5XL) \$235

| SIZE | (WAIST"/INSEAM") | BLACK | ORANGE | BOLT GREY |
|------|------------------|-----------|-----------|-----------|
| SM | (26-28/32*) | 3130-0805 | 3130-0823 | 3130-0833 |
| MD | (30-32/33*) | 3130-0806 | 3130-0824 | 3130-0834 |
| LG | (34-36/33.5*) | 3130-0807 | 3130-0825 | 3130-0835 |
| XL | (38-40/34*) | 3130-0808 | 3130-0826 | 3130-0836 |
| 2XL | (42-44/34.5*) | 3130-0809 | 3130-0827 | 3130-0837 |
| 3XL | (46-48/35*) | 3130-0810 | - | 3130-0838 |
| 4XL | (50-52/35*) | 3130-0811 | - | - |
| 5XL | (54-56/35*) | 3130-0812 | - | - |

*ADJUSTABLE INSEAM CAN BE SHORTENED BY 1.5" AND 3"



BLACK

ORANGE

| 🕂







COMP 8 RR SHELL



Comp 8 RR Gear is designed with a double-edged approach - the ability to block wind and water while allowing excess heat escape. Designed to accommodate tech vests and the abrasion that racing brings; the Comp 8 RR shell gear has also been emblazoned in race-inspired design cues. Winning must first be visualized before it can be realized.



ORANGE





BOLT GREY

ORANGE W/ NKBR*

P 8 RR SHELL JACKET

- + DURABLE, WATERPROOF, AND BREATHABLE TEXTILE CHASSIS
- + ALL SEAMS SEALED TO ENSURE WATERPROOF INTEGRITY
- + DWR PROTECTED SHELL FABRIC TO REPEL STAINS/MOISTURE
- + DOUBLE CUFF SYSTEM FOR ADDED COMFORT
- + STRATEGICALLY PLACED REFLECTIVE LOGOS
- + MULTIPLE ZIPPERED VENTS FOR MAXIMUM TEMPERATURE REGULATION
- + ROLLED FLEECE COLLAR FOR COMFORT
- + NYLON OVERLAYS IN CRITICAL AREAS
- SIX POCKET PATTERN DESIGN: 2 FLEECE-LINED HAND WARMER POCKETS, + 2 FOREARM POCKETS, 2 INTERIOR CARGO POCKETS

COMP8 RR SHELL JACKET \$200

| SIZE | (CHEST") | BLACK | ORANGE | BOLT GREY |
|------|----------|-----------|-----------|-----------|
| SM | (38-40) | 3120-1074 | 3120-1079 | 3120-1084 |
| MD | (40-42) | 3120-1075 | 3120-1080 | 3120-1085 |
| LG | (42-46) | 3120-1076 | 3120-1081 | 3120-1086 |
| XL | (46-50) | 3120-1077 | 3120-1082 | 3120-1087 |
| 2XL | (50-54) | 3120-1078 | 3120-1083 | 3120-1088 |

W / NKBR SHELL \$200

| +

| SIZE | (CHEST") | ORANGE |
|------|----------|-----------|
| SM | (38-40) | 3120-1089 |
| MD | (40-42) | 3120-1090 |
| LG | (42-46) | 3120-1091 |
| XL | (46-50) | 3120-1092 |
| 2XL | (50-54) | 3120-1093 |

*COLLAR DESIGNED TO FIT AFTERMARKET NECK BRACES

/+

COMP 8 RR SHELL BIB

- + DURABLE, WATERPROOF, AND BREATHABLE TEXTILE CHASSIS
- + ALL SEAMS SEALED TO ENSURE WATERPROOF INTEGRITY
- + DWR PROTECTED SHELL FABRIC TO REPEL STAINS/MOISTURE
- + STRATEGICALLY PLACED REFLECTIVE LOGOS
- + DOUBLE LAYER WATERPROOF SEAT
- + INNOVATIVE INTERIOR LEG ZIPPERS WITH MAGNETIC STORM FLAP CLOSURE SYSTEM
- + REMOVABLE BACK BIB AND SUSPENDERS
- + BIB INTERFACE CONNECTORS LOCK ARCTIVA JACKET & PANT TOGETHER
- + NYLON OVERLAYS IN CRITICAL AREAS

COMP8 RR SHELL BIB \$200

| WAIST' | ' (INSEAM") | BLACK | ORANGE | BOLT GREY |
|--------|-------------|-----------|-----------|-----------|
| 28 | (28*) | 3130-0839 | 3130-0846 | 3130-0853 |
| 30 | (30*) | 3130-0840 | 3130-0847 | 3130-0854 |
| 32 | (31*) | 3130-0841 | 3130-0848 | 3130-0855 |
| 34 | (32*) | 3130-0842 | 3130-0849 | 3130-0856 |
| 36 | (33*) | 3130-0843 | 3130-0850 | 3130-0857 |
| 38 | (33*) | 3130-0844 | 3130-0851 | 3130-0858 |
| 40 | (33.5*) | 3130-0845 | 3130-0852 | 3130-0859 |

*ADJUSTABLE INSEAM CAN BE SHORTENED BY 1.5" AND 3"





- + WATERPROOF HIPORA[®] LINER IN LONG CUFF GLOVE
- + THIN PALM LAYER WITH AX SUEDE® FOR MAXIMUM FEEL
- + INSULATED BACKHAND TO BLOCK WIND AND COLD
- + PRE-CURVED PATTERN DESIGN FOR ERGONOMIC FIT

COMP8 RR GAUNTLET GLOVE \$60

| SIZE | BLACK | ORANGE | SNOW |
|------|-----------|-----------|-----------|
| SM | 3340-0826 | 3340-0831 | 3340-0836 |
| MD | 3340-0827 | 3340-0832 | 3340-0837 |
| LG | 3340-0828 | 3340-0833 | 3340-0838 |
| XL | 3340-0829 | 3340-0834 | 3340-0839 |
| 2XL | 3340-0830 | 3340-0835 | 3340-0840 |
| | | | |

COMP8 RR SHORT GLOVE \$50

| SIZE | BLACK | ORANGE | SNOW |
|------|-----------|-----------|-----------|
| SM | 3340-0811 | 3340-0816 | 3340-0821 |
| MD | 3340-0812 | 3340-0817 | 3340-0822 |
| LG | 3340-0813 | 3340-0818 | 3340-0823 |
| XL | 3340-0814 | 3340-0819 | 3340-0824 |
| 2XL | 3340-0815 | 3340-0820 | 3340-0825 |







SNOW GAUNTLET

BOLT GREY





SNOW







BLACK



MECH 6 INSULATED

MECH 6 GEAR & EBUMPEE

Mech 6 Insulated gear is the premier collection for taking your sled to the most inhospitable of environments. Durability and waterproof properties are standard. Additionally, a venting and insulation package is integrated to keep core temperature in check. Fleece lined cargo pockets, a powder skirt, and a removable liner round out the package. Wear Mech 6 on your next expedition and create your mark on uncharted trails.



HI-VIZ BLUE

MECHANIZED 6 INSULATED JACKET



GREY

+

- + DURABLE, WATERPROOF, AND BREATHABLE TEXTILE CHASSIS
- + DWR PROTECTED SHELL FABRIC TO REPEL STAINS/MOISTURE
- + REMOVABLE INSULATED LINER CREATES A VERSATILE JACKET THAT PERFORMS WELL IN ALL CONDITIONS
- + STRATEGICALLY PLACED REFLECTIVE LOGOS
- + MULTIPLE ZIPPERED COOLING VENTS
- + BIB INTERFACE CONNECTORS LOCKS ARCTIVA JACKET AND BIB TOGETHER
- + FLEECE LINED HAND WARMER POCKETS
- + CARGO POCKETS FOR MISSION CRITICAL ITEMS
- MULTI-THICKNESS PREMIUM INSULATION FOR MAXIMUM PERFORMANCE; 180GM IN CHEST, 140GM IN BACK, 140GM IN SLEEVES
- + REMOVABLE HOOD

MECHANIZED 6 JACKET (SM-2XL) \$295 / (3XL) \$320

| SIZE (| CHEST") | HV BLUE | GREY |
|--------|---------|-----------|-----------|
| SM | (38-40) | 3120-1023 | 3120-1029 |
| MD | (40-42) | 3120-1024 | 3120-1030 |
| LG | (42-46) | 3120-1025 | 3120-1031 |
| XL | (46-50) | 3120-1026 | 3120-1032 |
| 2XL | (50-54) | 3120-1027 | 3120-1033 |
| 3XL | (54-58) | 3120-1028 | 3120-1034 |



+ REMOVABLE INSULATED INNER JACKET THAT CAN BE WORN ALONE



MECHANIZED 6 INSULATED GLOVE

- + DURABLE, WATERPROOF TEXTILE CHASSIS
- + WATERPROOF, BREATHABLE HIPORA™ MEMBRANE LAYER
- + REFLECTIVE BACKHAND ELEMENTS
- + INTEGRATED BACKHAND VENT AND HEAT PAD POCKET
- + TEXTURED AX SUEDE® PALM FOR DURABILITY AND GRIP
- + SILICON SHIELD/GOGGLE WIPER ON LEFT INDEX FINGER
- + 6 OZ. PREMIUM INSULATION FOR EXTREME CONDITIONS

MECHANIZED 6 GLOVE \$85

| SIZE | BLACK | HI-VIZ | GREY |
|------|-----------|-----------|-----------|
| SM | 3340-0841 | 3340-0847 | 3340-0853 |
| MD | 3340-0842 | 3340-0848 | 3340-0854 |
| LG | 3340-0843 | 3340-0849 | 3340-0855 |
| XL | 3340-0844 | 3340-0850 | 3340-0856 |
| 2XL | 3340-0845 | 3340-0851 | 3340-0857 |
| 3XL | 3340-0846 | 3340-0852 | 3340-0858 |







MECHANIZED 6 INSULATED BIB

- + DURABLE, WATERPROOF, AND BREATHABLE TEXTILE CHASSIS
- + NYLON OVERLAYS IN CRITICAL WEAR AREAS
- + ALL SEAMS SEALED TO ENSURE WATERPROOF INTEGRITY
- + DWR PROTECTED SHELL FABRIC TO REPEL STAINS/MOISTURE
- + TWO FRONT AND TWO BACK ZIPPERED POCKETS
- + STRATEGICALLY PLACED REFLECTIVE LOGOS
- + DOUBLE LAYER SEAT AND KNEE FOR WATERPROOF INTEGRITY
- + ADJUSTABLE INSEAM LENGTH
- + BOOT GAITER KEEPS SNOW AND COLD AIR OUT
- + INNOVATIVE INTERIOR LEG ZIPPERS WITH MAGNETIC STORM FLAP CLOSURE SYSTEM
- + 120 GM PREMIUM INSULATION FOR EXTREME CONDITIONS
- + LOOPS ON WAISTBAND ATTACHABLE TO STRAPS IN ARCTIVA JACKETS
- + REMOVABLE INSULATED LINER CREATES HIGHLY VERSATILE BIB THAT
- PERFORMS WELL IN ALL CONDITIONS

MECHANIZED 6 BIB (SM-2XL) \$250 / (3XL) \$275

| SIZE (| WAIST"/INSEAM") | HV BLUE | GREY |
|--------|-----------------|-----------|-----------|
| SM | (26-28/32*) | 3130-0793 | 3130-0799 |
| MD | (30-32/33*) | 3130-0794 | 3130-0800 |
| LG | (34-36/33.5*) | 3130-0795 | 3130-0801 |
| XL | (38-40/34*) | 3130-0796 | 3130-0802 |
| 2XL | (42-44/34.5*) | 3130-0797 | 3130-0803 |
| 3XL | (46-48/35*) | 3130-0798 | 3130-0804 |

*ADJUSTABLE INSEAM CAN BE SHORTENED BY 1.5" AND 3"









HI-VIZ BLUE





COMP 8 WOMENS INSULATED

COMP 8 WOMENS GEAR 🚓 EBUMPEE

A performance blend of race-inspired design and all-weather comfort. Comp 8 Womens Insulated begins with the appearance of the RR collection and adds an extreme condition insulation package and multiple oversized zip-vents. Race ready looks with an endurance mentality, the Comp 8 Womens Insulated is for those who approach trails with a healthy competitive streak.





COMP 8 WOMENS INSULATED JACKET

- + DURABLE, WATERPROOF, AND BREATHABLE TEXTILE CHASSIS
- + WOMENS SPECIFIC FIT

SKY BLUE

- + NYLON OVERLAYS IN CRITICAL AREAS
- + ALL SEAMS SEALED TO ENSURE WATERPROOF INTEGRITY
- + DWR PROTECTED SHELL FABRIC TO REPEL STAINS/MOISTURE
- + DOUBLE CUFF SYSTEM FOR ADDED COMFORT
- + STRATEGICALLY PLACED REFLECTIVE LOGOS
- ➡ MULTIPLE VENTS FOR MAXIMUM TEMPERATURE REGULATION
- + ROLLED FLEECE COLLAR FOR COMFORT
- + FLEECE LINED HAND WARMER POCKETS
- + MULTI-THICKNESS PREMIUM INSULATION FOR MAXIMUM
- PERFORMANCE: 180GM CHEST, 140GM IN BACK & SLEEVES
- SIX POCKET PATTERN DESIGN: 2 FLEECE-LINED HAND WARMER POCKETS, 2 FOREARM POCKETS, 2 INTERIOR CARGO POCKETS
 - _____

COMP 8 WOMENS JACKET \$210

| SIZE | SIZE | (CHEST") | PINK | SKY BLUE |
|------|-------|----------|-----------|-----------|
| XS | 2-4 | (32-33) | 3121-0310 | 3121-0316 |
| SM | 6-8 | (34-35) | 3121-0311 | 3121-0317 |
| MD | 10-12 | (36-38) | 3121-0312 | 3121-0318 |
| LG | 14-16 | (39-41) | 3121-0313 | 3121-0319 |
| XL | 18-20 | (42-44) | 3121-0314 | 3121-0320 |
| 2XL | 22-24 | (45-47) | 3121-0315 | 3121-0321 |

ARCTIVA.com | 13

|+

COMP 8 WOMENS INSULATED GLOVE

- + DURABLE TEXTILE CHASSIS WITH WATERPROOF COATING
- + 6 OZ PREMIUM INSULATION FOR EXTREME CONDITIONS
- + WATERPROOF, BREATHABLE HIPORA® MEMBRANE LINER
- + INTEGRATED BACKHAND VENT AND HEAT PAD POCKET
- + TEXTURIZED AX SUEDE® PALM FOR DURABILITY AND GRIP
- + SILICON SHIELD/GOGGLE WIPER ON LEFT INDEX FINGER

COMP 8 WOMENS GLOVE \$70

| SIZE | BLACK | PINK | SKY BLUE |
|------|-----------|-----------|-----------|
| SM | 3341-0231 | 3341-0236 | 3341-0241 |
| MD | 3341-0232 | 3341-0237 | 3341-0242 |
| LG | 3341-0233 | 3341-0238 | 3341-0243 |
| XL | 3341-0234 | 3341-0239 | 3341-0244 |
| 2XL | 3341-0235 | 3341-0240 | 3341-0245 |

COMP 8 WOMENS MITT \$70

| BLACK |
|-----------|
| 3341-0246 |
| 3341-0247 |
| 3341-0248 |
| 3341-0249 |
| 3341-0250 |
| |



COMP 8 WOMENS INSULATED BIB

- + DURABLE, WATERPROOF, AND BREATHABLE TEXTILE CHASSIS
- + WOMENS SPECIFIC FIT
- + ALL SEAMS SEALED TO ENSURE WATERPROOF INTEGRITY
- + DWR PROTECTED SHELL FABRIC TO REPEL STAINS/MOISTURE
- + NYLON OVERLAYS IN CRITICAL WEAR AREAS
- + STRATEGICALLY PLACED REFLECTIVE LOGOS
- + DOUBLE AND TRIPLE NEEDLE STITCHING THROUGHOUT
- + INNOVATIVE INTERIOR LEG ZIPPERS WITH MAGNETIC STORM FLAP CLOSURE SYSTEM
- + REMOVABLE BACK BIB AND SUSPENDERS
- + 120 GM PREMIUM INSULATION FOR EXTREME CONDITIONS
- + DOUBLE LAYER WATERPROOF SEAT
- + BIB INTERFACE CONNECTORS LOCK ARCTIVA JACKET & PANT TOGETHER

COMP8 WOMENS BIB \$210

| SIZE | SIZE | (WAIST"/HIPS"/INSEAM") | BOLT GREY |
|------|-------|------------------------|-----------|
| XS | 2-4 | (25-26/34-36/30*) | 3131-0301 |
| SM | 6-8 | (27-28/37-38/31*) | 3131-0302 |
| MD | 10-12 | (29-30/39-40/31*) | 3131-0303 |
| LG | 14-16 | (31-33/41-43/32*) | 3131-0304 |
| XL | 18-20 | (34-36/44-46/32*) | 3131-0305 |
| 2XL | 22-24 | (37-39/47-49/33*) | 3131-0306 |

*ADJUSTABLE INSEAM CAN BE SHORTENED BY 1.5" AND 3"











GEM 5 WOMENS GEAR & EQUIPPEE



1

Arctiva is dedicating to providing powersports gear for feminine tastes and shapes. The Gem 5 is a performance outerwear package that keeps the technical features without compromising function or appearance. Gem 5 is engineered for the most demanding of women riders.





CHARCOAL





CHARCOAL

GEM 5 Womens insulated jacket

- + DURABLE. WATERPROOF. AND BREATHABLE TEXTILE CHASSIS
- + WOMENS SPECIFIC FIT
- + DWR PROTECTED SHELL FABRIC TO REPEL STAINS/MOISTURE
- + ALL SEAMS SEALED TO ENSURE WATERPROOF INTEGRITY
- + REMOVABLE POWDER SKIRT
- + REMOVABLE HOOD
- + RIBBED SPANDEX CUFFS SEAL OUT ELEMENTS
- + FLEECE LINED HAND WARMER POCKETS
 - + MULTIPLE VENTS FOR MAXIMUM TEMPERATURE REGULATION
 - + BIB INTERFACE CONNECTORS LOCK JACKET AND PANT TOGETHER
 - + MULTI-THICKNESS PREMIUM INSULATION FOR MAXIMUM PERFORMANCE; 180GM IN CHEST, 140GM IN BACK, 140GM IN SLEEVES

| GEM 5 V | NOMENS | JACKET | \$220 |
|---------|--------|--------|-------|
|---------|--------|--------|-------|

| SIZE | SIZE | (CHEST") | CHARCOAL | SKY BLUE |
|------|-------|----------|-----------|-----------|
| XS | 2-4 | (32-33) | 3121-0322 | 3121-0328 |
| SM | 6-8 | (34-35) | 3121-0323 | 3121-0329 |
| MD | 10-12 | (36-38) | 3121-0324 | 3121-0330 |
| LG | 14-16 | (39-41) | 3121-0325 | 3121-0331 |
| XL | 18-20 | (42-44) | 3121-0326 | 3121-0332 |
| 2XL | 22-24 | (45-47) | 3121-0327 | 3121-0333 |

| GEM 5 WOMENS INSULATED BIB |
|-----------------------------------|
|-----------------------------------|

- + DURABLE, WATERPROOF, AND BREATHABLE TEXTILE CHASSIS
- + WOMENS SPECIFIC FIT
- + DWR PROTECTED SHELL FABRIC TO REPEL STAINS/MOISTURE + ALL SEAMS SEALED TO ENSURE WATERPROOF INTEGRITY
- + ERGONOMIC DROP SEAT FEATURE
- + VELCRO WAIST ADJUSTMENT FOR SECURE FIT
- + INTERNAL ELASTIC GAITER SEALS OUT THE ELEMENTS
- + INNOVATIVE INTERIOR LEG ZIPPERS WITH MAGNETIC STORM FLAP CLOSURE SYSTEM
- + MULTIPLE VENTS FOR MAXIMUM TEMPERATURE REGULATION
- + BIB INTERFACE CONNECTORS LOCK JACKET AND PANT TOGETHER
- + ADJUSTABLE INSEAM CAN BE SHORTENED BY 1.5" AND 3"
- + 120 GM PREMIUM INSULATION FOR EXTREME CONDITIONS

GEM 5 WOMENS BIB \$220

| SIZE | SIZE | (WAIST"/HIPS"/INSEAM") | CHARCOAL | GREY |
|------|-------|------------------------|-----------|-----------|
| XS | 2-4 | (25-26/34-36/30*) | 3131-0307 | 3131-0313 |
| SM | 6-8 | (27-28/37-38/31*) | 3131-0308 | 3131-0314 |
| MD | 10-12 | (29-30/39-40/31*) | 3131-0309 | 3131-0315 |
| LG | 14-16 | (31-33/41-43/32*) | 3131-0310 | 3131-0316 |
| XL | 18-20 | (34-36/44-46/32*) | 3131-0311 | 3131-0317 |
| 2XL | 22-24 | (37-39/47-49/33*) | 3131-0312 | 3131-0318 |

*ADJUSTABLE INSEAM CAN BE SHORTENED BY 1.5" AND 3"





GEM 5 WOMENS INSULATED GLOVE

- + DURABLE TEXTILE CHASSIS WITH WATERPROOF COATING
- + AX SUEDE® PALM USED FOR DURABILITY AND FUNCTION
- + WATERPROOF, BREATHABLE HIPORA™ MEMBRANE LINER
- + FULLY INSULATED FOR EXTREME CONDITIONS
- + INTEGRATED BACKHAND VENT AND HEAT PAD POCKET
- + PRE-CURVED DESIGN FOR MAXIMUM COMFORT AND PERFORMANCE

GEM 5 WOMENS GLOVE \$60

| SIZE | CHARCOAL | GREY |
|------|-----------|-----------|
| SM | 3341-0251 | 3341-0256 |
| MD | 3341-0252 | 3341-0257 |
| LG | 3341-0253 | 3341-0258 |
| XL | 3341-0254 | 3341-0259 |
| 2XL | 3341-0255 | 3341-0260 |





COMP 8 YOUTH GEAR 🛞 EQUIPPEB



A performance blend of race-inspired design and all-weather comfort. Comp 8 Youth Insulated begins with the appearance of the RR collection and adds an extreme condition insulation package and multiple oversized zip-vents. Race ready looks with an endurance mentality, the Comp 8 Youth Insulated is for those who approach trails with a healthy competitive streak.











SKY BLUE



BLACK







COMP 8 YOUTH INSULATED JACKET

- + DURABLE, WATERPROOF, AND BREATHABLE TEXTILE CHASSIS
- + DWR PROTECTED SHELL FABRIC TO REPEL STAINS/MOISTURE
- + BIB INTERFACE CONNECTORS LOCK ARCTIVA JACKET AND PANT TOGETHER

+

|| + |

- + FLEECE LINED HAND WARMER POCKETS
- 4
- MULTI-THICKNESS PREMIUM INSULATION FOR MAXIMUM PERFORMANCE; 180GM IN CHEST, 140GM IN BACK, 140GM IN SLEEVES

COMP8 YOUTH INSULATED JACKET \$105

| SIZE | (CHEST") | BLACK | HV YELLOW | RED | SKY BLUE |
|------|----------|-----------|-----------|-----------|-----------|
| 3/4 | (24-26) | 3122-0230 | 3122-0237 | 3122-0244 | 3122-0251 |
| 5/6 | (26-28) | 3122-0231 | 3122-0238 | 3122-0245 | 3122-0252 |
| 7/8 | (28-30) | 3122-0232 | 3122-0239 | 3122-0246 | 3122-0253 |
| 10 | (30-32) | 3122-0233 | 3122-0240 | 3122-0247 | 3122-0254 |
| 12 | (32-34) | 3122-0234 | 3122-0241 | 3122-0248 | 3122-0255 |
| 14 | (34-36) | 3122-0235 | 3122-0242 | 3122-0249 | 3122-0256 |
| 16 | (36-38) | 3122-0236 | 3122-0243 | 3122-0250 | 3122-0257 |

COMP 8 YOUTH INSULATED BIB

- + DURABLE, WATERPROOF, AND BREATHABLE TEXTILE CHASSIS
- + DWR PROTECTED SHELL FABRIC TO REPEL STAINS/MOISTURE
- + NYLON OVERLAYS IN CRITICAL WEAR AREAS FOR INCREASED DURABILITY
- + DOUBLE LAYER WATERPROOF SEAT
- + INNOVATIVE INTERIOR LEG ZIPPERS WITH MAGNETIC STORM FLAP CLOSURE SYSTEM
- + BIB INTERFACE CONNECTORS LOCK JACKET AND PANT TOGETHER
- + ARTICULATED KNEE FOR INCREASED MOBILITY
- + FULLY INSULATED FOR EXTREME CONDITIONS
- ADJUSTABLE INSEAM CAN BE SHORTENED BY 1.5" AND 3" +
 - 120 GM PREMIUM INSULATION FOR EXTREME CONDITIONS

COMP8 YOUTH INSULATED BIB \$105

| (WAIST"/INSEAM) | BLACK |
|-----------------|--|
| (20/26*) | 3132-0174 |
| (22/27*) | 3132-0175 |
| (24/28*) | 3132-0176 |
| (26/29*) | 3132-0177 |
| (28/30*) | 3132-0178 |
| (30/31*) | 3132-0179 |
| (32/32*) | 3132-0180 |
| | (20/26*) (22/27*) (24/28*) (26/29*) (28/30*) (30/31*) |

*ADJUSTABLE INSEAM CAN BE SHORTENED BY 1.5" AND 3"

COMP 8 YOUTH INSULATED GLOVE

- + DURABLE TEXTILE CHASSIS WITH WATERPROOF COATING
- + FULLY INSULATED FOR EXTREME CONDITIONS
- + WATERPROOF, BREATHABLE HIPORATM MEMBRANE LINER
- + PVC PALM FOR DURABILITY
- + PRE-CURVED DESIGN FOR MAXIMUM COMFORT AND PERFORMANCE

COMP8 YOUTH GLOVE \$40

| SIZE | BLACK | RED | SKY BLUE | SIZE | BLACK |
|------|-----------|-----------|-----------|------|-----------|
| XS | 3342-0171 | 3342-0176 | 3342-0181 | XS | 3342-0186 |
| SM | 3342-0172 | 3342-0177 | 3342-0182 | SM | 3342-0187 |
| MD | 3342-0173 | 3342-0178 | 3342-0183 | MD | 3342-0188 |
| LG | 3342-0174 | 3342-0179 | 3342-0184 | LG | 3342-0189 |
| XL | 3342-0175 | 3342-0180 | 3342-0185 | XL | 3342-0190 |

ARCTIVA.com | 19



COMP8 YOUTH MITT \$40





COMP PIT COAT RACE GEAR

- + DURABLE TEXTILE CHASSIS WITH WATERPROOF COATING
- + SEAM SEALED TO ENSURE WATERPROOF INTEGRITY
- + LARGE CARGO POCKETS TO STORE MISSION CRITICAL ITEMS
- + FULLY REMOVABLE OVERSIZED HOOD
- + FLEECE LINED HAND WARMER POCKETS
- + PREMUIM INSULATION PACKAGE

COMP PIT COAT \$220

| SIZE | (CHEST") | CAMO |
|---------|----------|-----------|
| SM/MD | (38-42) | 3120-1014 |
| LG/XL | (42-50) | 3120-1015 |
| 2XL/3XL | (50-58) | 3120-1016 |























COMP 2 GOGGLES

- + TRI-DENSITY FOAM MOLDS TO YOUR FACE
- + VENTS WITH FOAM INSULATION FOR INCREASED AIR-FLOW
- + ADJUSTABLE STRAP WITH SILICONE GRIP
- + DUAL PANE ANTI-FOG LENS
- + HYDROGRAPHIC FRAME FINISH
- + INCLUDES REMOVABLE NOSE GUARD

COMP GOGGLE \$60

SIZE ONE SIZE BLACK 2601-1454 RED 2601-1460 BLUE 2601-1455 GREEN 2601-1456 HV YELLOW 2601-1457 ORANGE 2601-1458 PINK 2601-1459

REPLACEMENT COMP LENS \$17

| SIZE | ONE SIZE |
|--------|-----------|
| CLEAR | 2602-0279 |
| YELLOW | 2602-0280 |
| SMOKE | 2602-0283 |

ARCTIVA BOOTS BY trukkA

MECHANIZED BOOT

/ 🕂

Mechanized Arctiva boots by Trukke are designed to keep feet toasty warm. This boot has a removable Thinsulate[®] liner with a moisture wicking lining to keep feet well insulated and dry. The new ratcheting buckle on the forefoot strap combined with Speed Lacing, makes boot entry and removal a cinch and the 12 inch height easily accommodates deep snow. A waterproof lower blocks the entry of snow and ice while the highly water repellent nylon upper helps keep water at bay. The grip tread sole provides unsurpassed traction on snowy surfaces and a full length internal EVA midsole provides extra support for all day comfort. RATED TO -40° F (-40° C)

- + 12" TALL BOOTS
- + INNER SIDE OF REMOVABLE LINER HAS MOISTURE WICKING FLEECE
- + THINSULATE® THERMAL INSULATION IN REMOVABLE LINER
- + FULL-LENGTH INTERNAL EVA SOLE FOR EXTRA COMFORT/SUPPORT
- + SPEED LACING
- + MICRO-ADJUSTABLE FOREFOOT RATCHET BUCKLE SYSTEM FOR CUSTOM FIT
- + GRIP-TREAD SOLE FOR TRACTION ON SNOWY SURFACES

MECHANIZED BOOT \$180 / REPLACEMENT LINER \$50

| SIZE | BOOT | REPLACEMENT LINER |
|------|-----------|-------------------|
| 6 | 3420-0439 | 3430-0336 |
| 7 | 2420 0440 | 2420 0227 |

| 7 | 3420-0440 | 3430-0337 |
|----|-----------|-----------|
| 8 | 3420-0441 | 3430-0338 |
| 9 | 3420-0442 | 3430-0339 |
| 10 | 3420-0443 | 3430-0340 |
| 11 | 3420-0444 | 3430-0341 |
| 12 | 3420-0445 | 3430-0342 |
| 13 | 3420-0446 | 3430-0343 |



MECHANIZED BOOT

COMP BOOT

Comp Arctiva boots by Trukke feature a removable Thinsulate® insulated liner that has a high wicking fleece interior to keep feet warm and dry. At 10 inches tall, they are high enough to keep out snow, yet low enough for aggressive snowmobile riding. Its new micro-adjustable, ratcheting forefoot power strap & fast lacing system holds the heel securely in place while keeping the foot from shifting inside the boot. The grip tread sole provides excellent traction on slippery surfaces. With an EVA mid-sole that provides a secure platform for the foot, the Comp is great for all types of outdoor winter activities. RATED TO -40°F (-40° C)

LINER

- + 10" TALL BOOTS
- + REMOVABLE THINSULATE® LINER WITH WICKING FLEECE LINING & CUFF
- + FULL-LENGTH INTERNAL EVA FILLER IN SOLES
- + EXTRA PADDING IN TONGUE FOR ALL DAY COMFORT
- + SPEED LACING SYSTEM FOR EASY ON AND OFF
- + REPLACEMENT BOOT LINERS SOLD SEPARATELY

COMP BOOT \$175 / REPLACEMENT LINER \$50

| SIZE | BOOT | REPLACEMENT |
|------|-----------|-------------|
| 6 | 3420-0447 | 3430-0344 |
| 7 | 3420-0448 | 3430-0345 |
| 8 | 3420-0449 | 3430-0346 |
| 9 | 3420-0450 | 3430-0347 |
| 10 | 3420-0451 | 3430-0348 |
| 11 | 3420-0452 | 3430-0349 |
| 12 | 3420-0453 | 3430-0350 |
| 13 | 3420-0454 | 3430-0351 |



COMP BOOT







ARCTIVA.com 25

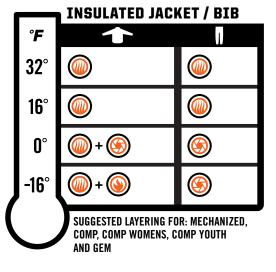


E E LAYERING J**F** 🍥 🍥 🍥

LAYERING SYSTEM

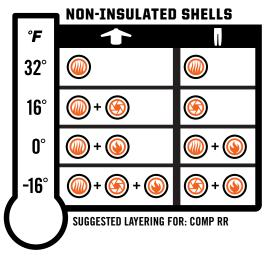
A proper Layering System is the key to staying warm and dry while riding. Choosing the right layering garments is the first step towards this goal. Cotton based products are absolutely not part of a Layering System. This includes sweatshirts and denim products.

During the activity of snowmobiling you generate moisture (sweat). The harder you ride, the more moisture you generate. Cotton products trap this moisture, which in turn, transmits cold directly to your body.



SIZING CHART LAYERING

| SIZES | SMALL | MEDIUM | LARGE | XL | 2XL |
|--------|-------|--------|-------|-------|-------|
| CHEST | 34-36 | 38-40 | 42-44 | 46-48 | 50-52 |
| SLEEVE | 31-32 | 32-33 | 33-34 | 34-35 | 35-36 |
| WAIST | 28-30 | 32-34 | 34-38 | 40-42 | 44-46 |
| | | | | | |





EVAPORATOR WICKING BASE LAYER

An effective layering system starts with a base layer which wicks moisture (sweat) away from your body. This base layer must be worn directly against the skin. Our Evaporator gear, made from a wicking quick-dry material, is the base layer for the Arctiva layering system.

- + QUICK-DRY MOISTURE WICKING FABRIC
- + TWO-SIDED MICRO DENIER KNIT CREATES AIR POCKETS FOR IMPROVED INSULATION
- EC2 QUIK-DRI™ ELECTROSTATIC PROCESS QUICKLY REMOVES MOISTURE AWAY FROM SKIN
- + CREW NECK DESIGN FOR COMFORT

| JERSEY (SM-XL) \$25 / (2XL) \$29 | | PANT (SM-XL) \$25 / (2XL) \$29 | | |
|----------------------------------|-----------|--------------------------------|-----------|--|
| SIZE | BLACK | SIZE | BLACK | |
| SM | 3150-0095 | SM | 3150-0100 | |
| MD | 3150-0096 | MD | 3150-0101 | |
| LG | 3150-0097 | LG | 3150-0102 | |
| XL | 3150-0098 | XL | 3150-0103 | |
| 2XL | 3150-0099 | 2XL | 3150-0104 | |







EVAPORATOR PANT

REGULATOR PANT



The second layer in the Arctiva system is the Regulator. Made from a unique blend of polyester/Spandex yarns resulting in an incredibly soft hand. When paired with the Evaporator base layer the combination is ideal for riding in moderate to cold temperatures.

- + MID-WEIGHT POLYESTER/SPANDEX FOR ADDITIONAL WARMTH
- + 360 DEGREE STRETCH FOR COMFORT AND COMPLETE RANGE OF MOVEMENT
- EC2 QUIK-DRI™ ELECTROSTATIC PROCESS PERMANENTLY SPEEDS MOISTURE AWAY +

| JERSE | Y \$35 | PANT | \$35 |
|-------|-----------|------|-----------|
| SIZE | BLACK | SIZE | BLACK |
| SM | 3150-0085 | SM | 3150-0090 |
| MD | 3150-0086 | MD | 3150-0091 |
| LG | 3150-0087 | LG | 3150-0092 |
| XL | 3150-0088 | XL | 3150-0093 |
| 2XL | 3150-0089 | 2XL | 3150-0094 |



INSULATOR HEAVY-WEIGHT FLEECE INSULATION

For more extreme temperatures, the Arctiva Insulator series provides the additional warmth required. The Insulator gear is made of a blend of micro polyester fleece/Spandex and combined with Evaporator or Regulator layers, provides extra warmth in extremely cold environments.

- + GEO MICRO FLEECE FOR EXTREME COLD CONDITIONS
- + EC2 QUIK-DRI ELECTROSTATIC PROCESS
- + PERMANENTLY SPEEDS MOISTURE AWAY
- HIGH LOFT GRID CHANNELS IN FABRIC FOR ENHANCED BREATH-ABILITY AND WICKING +
- **JACKET \$55 PANT \$45** SIZE BLACK SIZE BLACK 3150-0105 SM 3150-0110 SM MD 3150-0106 MD 3150-0111 LG 3150-0107 3150-0112 LG XL 3150-0108 XL 3150-0113 2XL 3150-0109 3150-0114 2XL

INSULATOR JACKET

INSULATOR PANT

ARCTIVA.COM 27

WINDSHIELD® BALACLAVA

- + ULTIMATE COLD-WEATHER PROTECTION
- + 98% WINDPROOF/WATER REPELLENT/BREATHABLE
- + SOFT WICKING, POWER DRY™ FLEECE INTERIOR
- + SNUG, COMFORTABLE CONTOURED FIT
- + WINDSHIELD® PROTECTION ENTIRE HEAD/FACE AREA.

WINDSHIELD® BALACLAVA \$35

| SIZE | BLACK |
|-------|-----------|
| SM/MD | 2503-0035 |
| LG/XL | 2503-0036 |

WINDSHIELD® BALACLAVA

WINDSHIELD® PSP BALACLAVA W/DICKIE

- + ULTIMATE COLD-WEATHER PROTECTION
- + WEATHER PROOF FACE SHIELD CONNECTED TO 4-WAY STRETCH FLEECE BALACLAVA
- + SOFT WICKING, POWER DRY™ FLEECE INTERIOR
- + LOWER FLEECE AREA FOR EXTRA UPPER TORSO WARMTH

WINDSHIELD® PSP BALACLAVA W/DICKIEL \$35

| ZE | BLACK |
|------|-----------|
| N/MD | 2503-0051 |
| /XL | 2503-0052 |
| | |

WINDSHIELD® PSP BALACLAVA W/DICKIE

NYLON BALACLAVA

- + 100% NYLON
- + MACHINE WASHABLE AND DRYABLE
 + FITS COMFORTABLY UNDER MOST HELMETS
- WITH NO NEED TO INCREASE HELMET SIZE

NYLON BALACLAVA \$12

SIZE BLACK ONE SIZE 2503-0027

] 🕂





- + WARM, INSULATING AND LIGHTWEIGHT FLEECE
- + LAYER UNDER A HELMET OR WEAR ALONE
- + SNUG, COMFORTABLE CONTOURED FIT
- + PERFECT FOR ALL COLD WEATHER ACTIVITIES

POLARTEC BALACLAVA \$14

| SIZE | BLACK |
|-------|-----------|
| YOUTH | 2503-0028 |
| SM/MD | 2503-0029 |
| LG/XL | 2503-0030 |







DRI-RELEASE LINER GUARD

NECK WARMER

- + WARM, INSULATING & LIGHTWEIGHT FLEECE
- + LAYER UNDER A HELMET OR WEAR ALONE
- + SNUG, COMFORTABLE CONTOURED FIT

NECK WARMER \$11

 SIZE
 BLACK

 ONE SIZE
 2502-0019



NECK WARMER



- + EXTREMELY WARM, ULTRALIGHT FABRIC + SNUG-FITTING LAYER NEXT TO THE SKIN
- + IDEAL GLOVE OR MITT LINER

DRI-RELEASE GLOVE LINERS \$16

| SIZE | BLACK |
|-------|-----------|
| YOUTH | 3340-0305 |
| SM/MD | 3340-0306 |
| LG/XL | 3340-0307 |

ARCTIVA.com | <u>29</u>



DOUBLE L SHOFT SHELL JACKET

DOUBLE L SOFT SHELL JACKET \$125

 SIZE
 MD
 LG
 XL
 2XL
 3XL

 BLACK
 3120-1094
 3120-1095
 3120-1096
 3120-1096
 3120-1096

DOUBLE L SOFT SHELL JACKET



| COR | PORAT | E ZIP HO | ODY | | |
|-------|-----------|-----------|-----------|-----------|-----------|
| CORPO | ORATE ZIP | HOODY \$6 | 65 | | |
| SIZE | MD | LG | XL | 2XL | 3XL |
| BLACK | 3050-2197 | 3050-2198 | 3050-2199 | 3050-2200 | 3050-2201 |

CORPORATE HOODY



MEN'S DERBY TRACK LONG SLEEVE TEE

| DERB | / + | | | | |
|---------|-----------|-----------|-----------|-----------|-----------|
| MENS D | DERBY TRA | CK LONG S | LEEVE TEE | \$35 | |
| SIZE | MD | LG | XL | 2XL | 3XL |
| STEALTH | 3040-1206 | 3040-1207 | 3040-1208 | 3040-1209 | 3040-1210 |





CORPORATE WOMENS ZIP HOODY

CORPORATE WOMENS ZIP HOODY \$65

| SIZE | XS | SM | MD | LG | XL | 2XL |
|-------|-----------|-----------|-----------|-----------|-----------|-----------|
| BLACK | 3051-0642 | 3051-0643 | 3051-0644 | 3051-0645 | 3051-0646 | 3051-0647 |

/+






| WOMENUO | 01.0111 | 1.0110 | | |
|---------|---------|--------|------------|--|
| WOMEN'S | GLOW | LONG | SLEEVE TEE | |

| GLOW W | OMENS LOI | IG SLEEVE | TEE | and the second | |
|----------|-------------|-----------|-----------|----------------|--|
| GLOW WOM | IENS LONG S | LEEVE TEE | \$35 | | |
| SIZE | SM | MD | LG | XL | |
| CHARCOAL | 3041-0450 | 3041-0451 | 3041-0452 | 3041-3053 | |



WOMENS ENTICER BEANIE



ENTICER WOMENS BEANIE

ENTICER WOMENS BEANIE \$20

SIZE ONE SIZE **GREY/PINK** 2501-1275 

ARCTIVA BANNERS AND DECALS



4.5" VINYL DECAL - \$.95 4320-0464



6" VINYL DECAL - \$.95 4320-0465







4320-0731





COPYRIGHT 2013 LeMans Corporation. ALL RIGHTS RESERVED. These materials may not be copied or reproduced in any manner without written permission of LeMans Corporation. Printed in U.S.A.